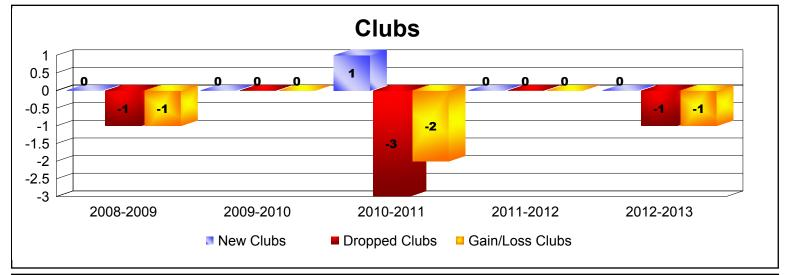
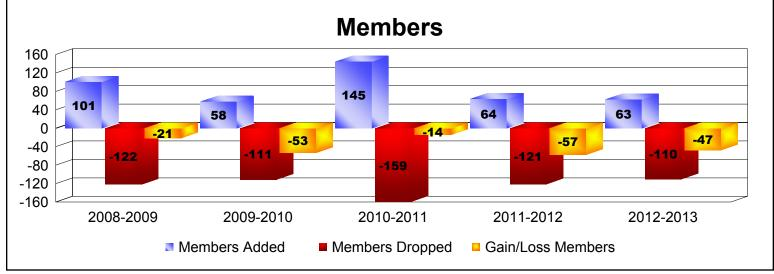
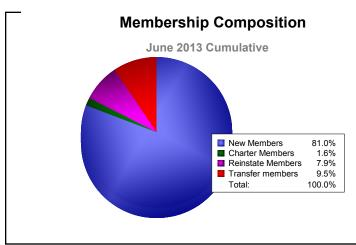
District 31 D

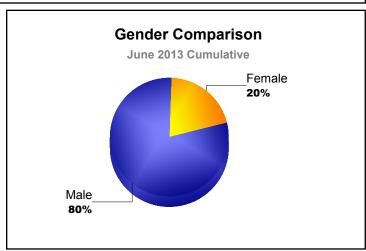
As of June 2013 Cumulative

| Year | New Clubs | Dropped Clubs | Gain/ Loss Clubs | New Members | Charter Members | Reinstate Members | Transfer Members | Total Member Added | Total Members Dropped | Gain/ Loss Members |
|-----------|--------------|------------------|------------------------|----------------|--------------------|----------------------|---------------------|--------------------------|-----------------------------|--------------------------|
| 2008-2009 | 0 | -1 | -1 | 96 | 0 | 1 | 4 | 101 | -122 | -21 |
| 2009-2010 | 0 | 0 | 0 | 48 | 0 | 5 | 5 | 58 | -111 | -53 |
| 2010-2011 | 1 | -3 | -2 | 93 | 25 | 3 | 24 | 145 | -159 | -14 |
| 2011-2012 | 0 | 0 | 0 | 57 | 0 | 2 | 5 | 64 | -121 | -57 |
| 2012-2013 | 0 | -1 | -1 | 51 | 1 | 5 | 6 | 63 | -110 | -47 |
| Average | 0 | -1 | -1 | 69 | 5 | 3 | 9 | 86 | -125 | -38 |









MBR0065 Page 1 of 1 9/12/2013 11:19:13AM